# **Curved Pop-Ups** Portable Exhibition Stands

- High impact, low cost
- Quick and easy to assemble
- Sturdy, durable and long lasting

#### Each kit includes:

- Collapsible aluminium frame (12mm diameter, silver finish) with black injection moulded fittings
- Set of magnetic bars and roll of magnetic 'B' tape
- Roll of magnetic 'A' tape (for vertical panel edges)
- $2 \times 150W$  clip-on spotlights with cable and plug
- Semi-rigid trolley/case with built-in wheels

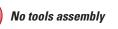
#### **Optional Printed Panels**

- 420 micron opaque white PVC
- Supplied ready to fit with 'kick-strips' pre-applied
- Available laminated (80 micron matt textured scratch resistant PVC)



Curved Pop-Ups can create a powerful 'brand backdrop'












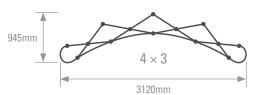
Complete with spotlights.

cable and plug



Semi-rigid wheeled trolley/case included





Collapsible aluminium frame

Dime

 $(w \times h)$ 

0/A: 2610 ×

Panel area: Visual front

0/A: 3120 × 2320 × 945

Panel area: 4140 × 2300

Visual front: 3196 × 2300

Size

3 × 3

4 × 3



All magnetic bars and tape supplied

	Specificatio			
nsions < d mm)	Option	Weight (kg)	Stock Status	Order Code
x 2320 × 660 3440 × 2300 2497 × 2300	Hardware kit	21	In stock	PUC3X3
	+ Printed panels*	27	Made to order	PUC3X3(P)
	+ Lamination*	29	Made to order	PUC3X3(PL)
	Hardware kit	26	In stock	PUC3X4

33

36

Made to order

Made to order

PUC3X4(P)

PUC3X4(PL)

+ Printed panels\*

+ Lamination\*

## **How to Assemble Curved Pop-Ups**



Pull the frame up



And slide in bar at bottom



Plug lead into spotlights



Expand the frame



Hook panels onto frame



Place onto front of frame





Press panels into place



Slide bracket into place



Insert magnetic bar at top



Panel assembly complete



Pop-Up complete with spotlights

## **Hard Trolley Case/Counter** for Curved Pop-Ups

- · Sturdy yet lightweight moulded polyethylene case
- Black laminated MDF counter top simply unfolds and clips into place
- Built-in wheels for ease of movement
- Stores all Curved Pop-Up components with space for optional 'graphic wrap' (available separately)





2 minutes to assemble

Including graphic wrap



Recyclable Polyethylene case and PVC 'graphic wrap'







Optional 'graphic wraps' feature magnetic strips for quick and easy installation

Specification						
ltem	O/A Dimensions (w × h × d mm)	Weight (kg)	Order Code			
Case	$593\times890\times400$	10	MPUC			
Counter top	$700\times8\times500$	3	MPUCTT			
Graphic Wrap	1570 × 755	3	-			
Fitting strips (for own graphic wrap production)	-	1	GWSTRIPS			











## **X-Banner Stand**

- Low cost, high impact banner display
- Simple fold-away design no tools assembly
- Displays 600 × 1600mm eyeleted banners in a wide range of materials (available made to order)
- Banners simply hook into place quick and easy to remove and replace
- · Carbon fibre top poles provide excellent tension and stability, ensuring banners do not sag over time
- Black canvas carry bag included (extra durable carry case also available - see page 61)



1 minute to assemble

<b>Re</b> Ste

eel legs and plastic mouldings

Specification						
Banner Size (mm)	O/A Dimensions (w × h × d mm)	Weight (kg)	Order Code			
600 × 1600	$655 \times 1690 \times 690$	2	XBAN6ØØ			





Adhesive top rail bonds to rear top edge of banner

## **Eco Roll-Up Banner**

- · Low cost, spring loaded 'roll-up' for single-sided banners
- · Self-adhesive strips top and bottom for easy banner installation
- Silver anodised aluminium case, top rail, pole and folding feet
- · Complete with black padded carry case and full instructions
- Now available for 800mm and 850mm wide banners



Specification						
Banner Size (mm)	Display Area (mm)	O/A Dimensions (w × h × d mm)	Weight (kg)	Order Code		
800 × 2000	800 × 1945	$820\times 2050\times 365$	3	ERBS8		
850 × 2000	850 × 1945	$870\times2050\times365$	3.1	ERBS85Ø		

Banner Materials - We recommend smooth surface, lightweight rigid roll materials for Eco Roll-Up Banners, such as 125 micron grey backed polyester or 220 micron matt opaque PVC. Flexible, reinforced PVC banner materials have a textured surface and/or incorporate polymers which can react with adhesive tape so should be avoided. Do not use materials more than 300 micron thick.

# Smart Roll Banner

#### High quality interchangeable banner displays

- Designed for a long, maintenance-free life
- Top and bottom aluminium 'clamp rails' and roller tension release mechanism make installing and removing banners quick and easy
- Banners simply roll into the case for storage and transit
- Telescopic pole allows banner height adjustment between 1 and 2.3m
- Single-sided units supplied with carry case (case for double-sided units available separately see page 61 for details)

#### Single-Sided









Specification – Single-Sided							
Banner Width (mm)	Display Area (mm)	0/A Dimensions (w × h × d mm)	Stock Status	Order Code			
800	800 × 1930	830 × 2340 (max) × 340	6.8	In stock	SRBS8		
900	900 × 1930	930 × 2340 (max) × 340	7.5	Made to order	URBSTØØN92		
1000	1000 × 1930	1030 × 2340 (max) × 340	8.5	In stock	SRBS1Ø		



'Clamp rails' make installing and removing banners quick and easy



#### Double-Sided





2 minutes to assemble +6 minutes if banner not pre-loaded

Banner Width (mm)	Display Area (mm)	0/A Dimensions (w × h × d mm)	Weight (kg)	Stock Status	Order Code		
800	800 × 1930	850 × 2340 (max) × 340	8.6		URBSCØØN82		
900	900 × 1930	950 × 2340 (max) × 340	9.3	Made to order	URBSCØØN92		
1000	1000 × 1930	1050 × 2340 (max) × 340	10		URBSCØØN12		

**Banner Materials** – A wide range of flexible or rigid media up to 300 micron thick can be used with Smart Roll Banners. For print quality, strength and dimensional stability, we recommend using 125-150 micron polyester based films with light block layer/backing or 220 micron opaque PVC – both in a matt white finish for optimum print results.

# **Quick Banner**

#### Discreet, compact and lightweight banner display

- Top and bottom aluminium 'clamp rails' make installing and removing banners quick and easy
- Lightweight carry bag included with each unit
- Durable black carry cases also available separately (see page 61)
- Banner height (fixed): 2 metres
- Double-sided units feature adjustable pole for final tensioning
- Clip-on spotlights (50W) available separately (see page 61)

#### Single-Sided

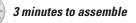


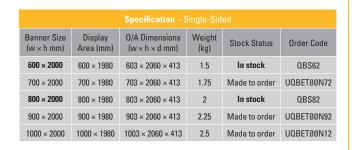




*In stock* For 600 and 800mm wide banners











'Clamp rails' make installing and removing banners quick and easy



#### **Double-Sided**



	Specification – Double-Sided						
Banner Size (w × h mm)	Display Area (mm)	0/A Dimensions (w × h × d mm)	Weight (kg)	Stock Status	Order Code		
600 × 2000	600 × 1970	$606 \times 2080 \times 620$	2.3	Made to order	UQBØCØØN62		
700 × 2000	700 × 1970	$706 \times 2080 \times 620$	2.7		UQBØCØØN72		
800 × 2000	800 × 1970	$806\times2080\times620$	3		UQBØCØØN82		
900 × 2000	900 × 1970	$906 \times 2080 \times 620$	3.4		UQBØCØØN92		
1000 × 2000	1000 × 1970	$1006 \times 2080 \times 620$	3.8		UQBØCØØN12		

**Banner Materials** – A wide range of flexible or rigid media up to 300 micron thick can be used with Quick Banners. For print quality, strength and dimensional stability, we recommend using 125-150 micron polyester based films with light block layer/backing or 220 micron opaque PVC – both in a matt white finish for optimum print results.

# **Adjustable Quick Banner**

- Adjustable for banners between 1900 2200mm in height
- · Weighted foot for improved stability
- Top and bottom aluminium 'clamp rails' make installing and removing banners quick and easy
- · Lightweight carry bag included





Aluminium clamp rails, pole and stand



Specification							
Banner Width (mm)	Display Area (mm)	O/A Dimensions (w × h × d mm)	Weight (kg)	Order Code			
600	600 × 2170 (max)	606 × 2240 (max) × 360	2.3	UQBATØ1N62			
700	700 × 2170 (max)	706 × 2240 (max) × 360	2.7	UQBATØ1N72			
800	800 × 2170 (max)	806 × 2240 (max) × 360	3.1	UQBATØ1N82			
900	900 × 2170 (max)	906 × 2240 (max) × 360	3.5	UQBATØ1N92			
1000	1000 × 2170 (max)	$1006 \times 2240 \text{ (max)} \times 360$	3.8	UQBATØ1N12			









Banner Materials - A wide range of flexible or rigid media up to 300 micron thick can be used with Adjustable Quick Banners. For print quality, strength and dimensional stability, we recommend using 125-150 micron polyester based films with light block layer/backing or 220 micron opaque PVC - both in a matt white finish for optimum print results.

### **Promo Counters**

- · Portable flat-pack design quick and easy to assemble
- · Choice of Hexagonal or Convex with white laminate or wood tops
- Durable aluminium frames with silver anodised finish
- White foam PVC display panels
- Panels suitable for vinyl application or direct-to-surface print\*
- Optional black carry bags available separately (see page 61)

\*Due to possible curvature in convex panels, caution is required when printing direct-to-surface with flatbed digital printers



In stock Convex with white top



10 minutes to assemble



Recyclable Aluminium frames and foam PVC panels



Rear view of Hexagonal with wood top

Specification						
Style	0/A Dimensions (w × h × d mm)	Panel Sizes (w × h mm)	Weight (kg)	Тор	Stock Status	Order Code
C	Convex 1060 × 930 × 580	Front: 980 × 878 (×1) Sides: 430 × 878 (×2)	18.1	White	In stock	CONVXW
Convex			20.2	Wood	Made to order	UPSMØØ8ØØØ
Hovegenel		Front: 659 × 878 (×1) Sides: 311 × 878 (×4)	19.3	White	Mada ta ardar	UPSMØØ1ØØØ
Hexagonal			21.3	Wood	Made to order	UPSMØØ7ØØØ





Hexagonal with white top

#### Lightweight, portable and cost-effective display counters, now available in 2 stock sizes

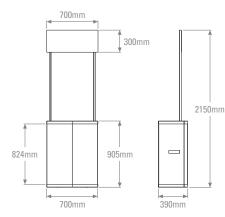
- · Flat-pack design for easy storage and transit
- · Moulded white HIPS counter top, base and shelf
- White powder coated steel poles

- White foam PVC header and polypropylene counter panel – ideal for printed vinyl application
- Both sizes supplied complete with carry bag





Maximum Loads Counter top: 20kg Internal shelf: 10kg



Specification – Petite						
Panel	Panel Size (mm)	Display Area (mm)	0/A Dimensions (w × h × d mm)	Weight (kg)	Order Code	
Header	700 × 300	700 × 300	700 × 2150 × 390	12.8	PETITPROMO	
Counter	1596 × 900	1584 × 824*	700 × 2130 × 390			

\*Individual panel display areas - Front: 352 × 824 (×2). Sides: 340 × 824 (×2).

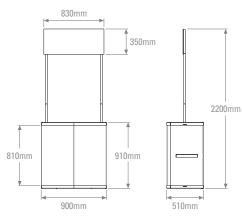








Maximum Loads Counter top: 25kg Internal shelf: 20kg



Specification – Large						
Panel	Panel Size (mm)	Display Area (mm)	0/A Dimensions (w × h × d mm)	Weight (kg)	Order Code	
Header	830 × 350	830 × 350	000 2200 E10	14.1	PROMSTDWB	
Counter	2004 × 900	1976 × 810*	900 × 2200 × 510	14.1	FUUIVISIDVVD	

\*Individual panel display areas - Front: 441 × 810 (×2). Sides: 423 × 810 (×2).







Recyclable Steel poles, moulded HIPS base, shelf and counter top, polypropylene counter panel and foam PVC header

In stock



# **Accessories** for Portable Exhibition Displays

### **Carry Cases** for X-Banner Stand & Quick Banners

- Black canvas carry bag with rigid tube liner
- Stores complete hardware and banner(s)

	Specification			
Banner Width (mm)	Suitable Items	Weight (kg)	Order Code	In stack
Up to 800	Quick Banners only	1.4	BCB8	In stock
Up to 1000	Quick Banners & X-Banner	1.6	BCB1Ø	



# **Carry Cases** for Double-Sided Smart Roll Banners

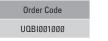
- Black padded canvas bag
- Stores complete hardware and banners

Specification					
Banner Width (mm)	Order Code				
800	UYUPØ7ØØØØ				
Up to 1000	UYUPØ71ØØØ				





- 50 watts power output
- Clips quickly and easily into place
- CE/UL Pat tested







In stock



- Black textile bag
- Stores complete hardware

Specification						
Counter Type	Stock Status	Order Code				
Convex	In stock	CONVXBG				
Hexagonal	Made to order	UYUPØ741ØØ				



